

WOOD DESIGN



Wood Design is available on:

- FS-201 Single board in length 6 m and 2,95 m CONNEX

Installation: horizontal



DESIGN

- Wood Design is a unique collection of cellular cladding coming in natural wood colours to reflect its warm nature
- It perfectly combines advantages of cellular cladding with timeless beauty of natural wood
- The collection is available for single board profiles (FS-201)
- Atttention! Minimum order quantity is 500m2 (one pallet).

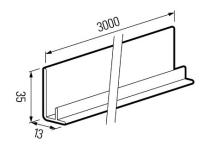


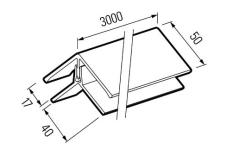
COLOURS

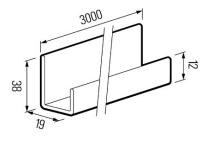


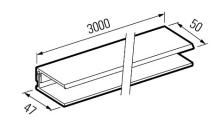


TRIMS AND ACCESSORIES





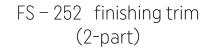




FS – 211 starting trim



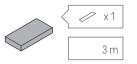




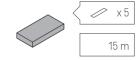


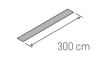


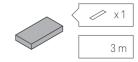




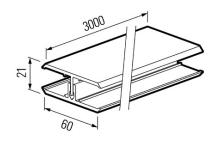


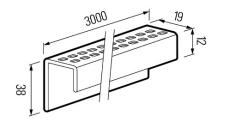


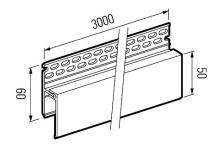




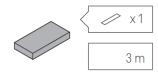
TRIMS AND ACCESSORIES



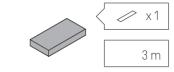




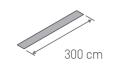
FS-282 connector (2-part)

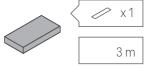


FS-261 perforated trim



FS-262 wentilation trim (2-part)

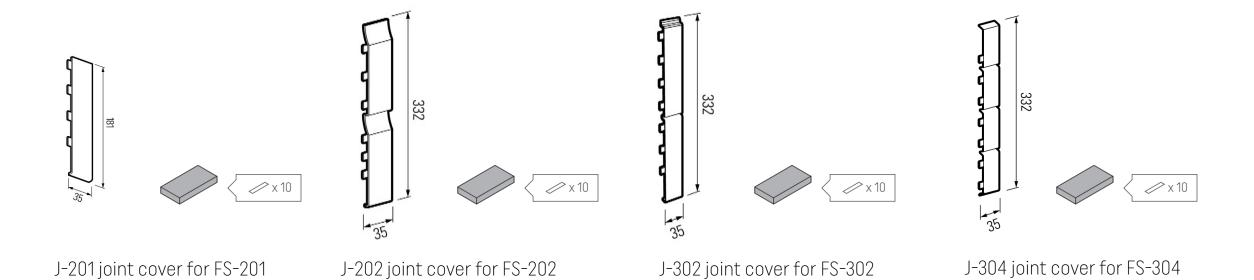








TRIMS AND ACCESSORIES



SYSTEM CONNEX

CONNEX system - is a patented, innovative, connector-free method of butt-joining single boards FS-201 and FS-301, double boards FS-202 and FS-302 and fourfold board FS-304.

- ladding boards come in 2,95 m lengths,
- they have special built-in locks at each end, facilitating much quicker and easier installation,
- no additional connector elements are necessary,
- consequently, the butt-joints made with the CONNEX system are almost invisible on the wall surface.





CONNEX SYSTEM

FS-201



CONNEX system is available for single boards FS-201, FS-301, double boards FS-202, FS-302 and fourfold boards FS-304.

In case of FS-301 the connection is visible on the wall surface, therefore, to obtain desired visual effect, boards connections need to be planned before installation

FS-301

